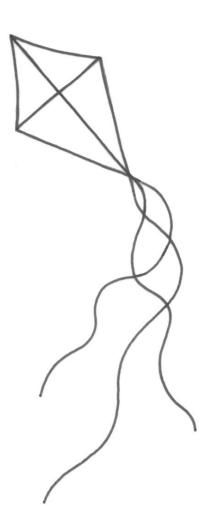
## Free Design

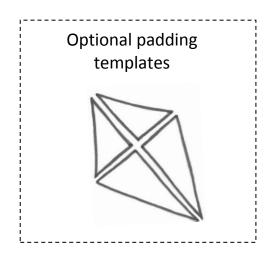
## 'Let's go fly a kite!'



Print off this page and trace your design onto your fabric. Go over the design with a black pen first if you can't see it clearly through the fabric. Frame the fabric into your embroidery hoop.

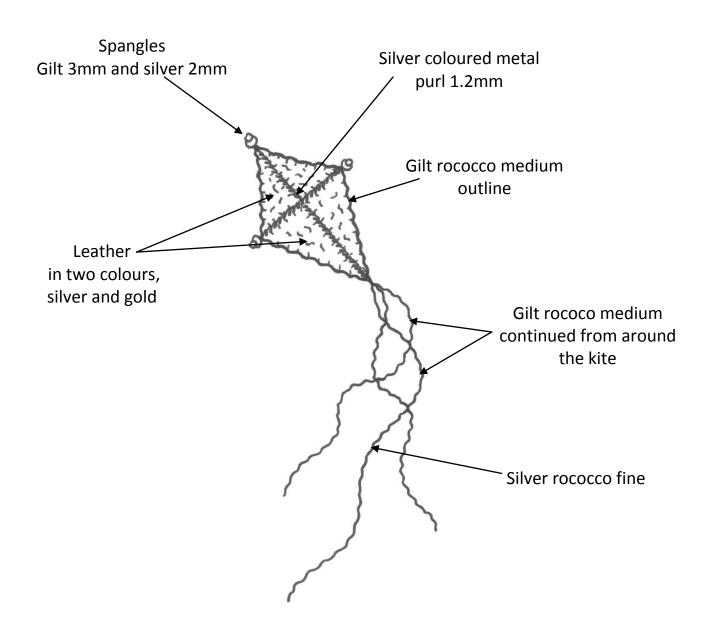
## Outline design for transfer





## Goldwork embroidery stitch suggestion

These are the materials and stitches I used in the accompanying video but feel free to make your own design!



Visit the 'how to' video section of the website here to see this project being stitched in goldwork:

http://www.sarahhomfray.com/howto.html

Sarah is happy for you to use this design for your own personal use but not for any commercial use please (e.g. selling it on, selling the finished embroidery).